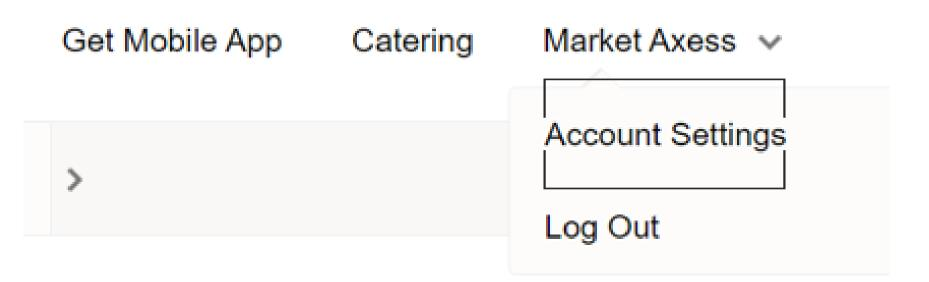


Cancelling Orders

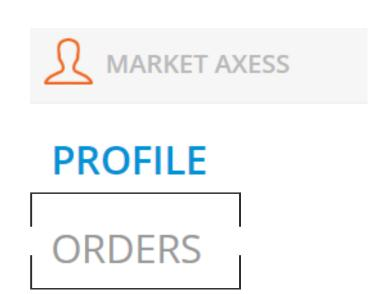



Select "Account Settings" using the Fooa mobile app or desktop platform.





Once you access your account settings, you will be able to view your upcoming orders and order history by selecting "Orders."





LOCATIONS



Select the order you wish to cancel. At the bottom of the page is a "Cancel Order" option. Once you select Cancel Order, you will be prompted to confirm your decision. Confirm the cancellation, and you're all set!